New Modified Tear Test

Dr. Edward R Terrill*

Akron Rubber Development Laboratory, Inc.

2887 Gilchrist Rd.

Akron, Ohio 44305

and

Tom Upton

Akron Rubber Development Laboratory, Inc.

2887 Gilchrist Rd.

Akron, Ohio 44305

Presented at a meeting of the Rubber Division American Chemical Society Cleveland, Ohio October 7-10, 2012

* Speaker

ABSTRACT

Numerous rubber tear tests have been used for rubber evaluations. The various methods include crescent tear (ASTM D624 Die C), notched crescent tear (ASTM D624 Die B), T-peel (ASTM D1876-01), and trouser tear (ASTM D624). Various trouser tear geometries have been developed (ASM D624 and D470). One of the preferred geometries is molded groove trouser tear. In recent work a method to make molded groove trouser tear test specimens for components extracted from tires has been developed. Various techniques for making the groove were evaluated to determine a preferred method.

KEY WORDS

Molded groove trouser tear, groove preparation method

SUBJECT

New molded groove trouser tear test method for components extracted from tires and molded rubber goods.

TABLE OF CONTENTS

ABSTRACT	2
KEY WORDS	
SUBJECT	
TABLE OF CONTENTS	
LIST OF FIGURES	2
SCOPE	3
INTRODUCTION	3
ULTS AND DISCUSSION3Tensile Test Geometries3Tear Test Geometries3T-peel Tear Test Geometry4Molded Groove Trouser Test Geometry5	
Tensile Test Geometries	3
Tear Test Geometries	3
T-peel Tear Test Geometry	4
Molded Groove Trouser Test Geometry	5
Machine Grooved Trouser Test Geometry	5
CONCLUSIONS	7
LIST OF FIGURES	_
Figure 1. Tensile Test Types	
Figure 2: Tear Test Types	
Figure 3: T-peel Tear Test	
Figure 4: Molded Groove Trouser Tear Test	
Figure 5: Fabricating a Grooved Test Specimen	
Figure 6: Comparison of Molded Groove to Machine-Grooved Tear Results	6
Figure 7: Force versus Displacement of Molded Groove Specimen	7
Figure 8: Force versus Displacement of Machine Grooved Specimen	7

SCOPE

In recent work a method to make molded groove trouser tear test specimens for components extracted from tires has been developed. Various techniques for making the groove were evaluated to determine a preferred method.


INTRODUCTION

Numerous rubber tear tests have been used for rubber evaluations. The various methods include crescent tear (ASTM D624 Die C), notched crescent tear (ASTM D624 Die B), T-peel (ASTM D1876-01), and trouser tear (ASTM D624). Various trouser tear geometries have been developed (ASM D624 and D470). One of the preferred geometries is molded groove trouser tear.

RESULTS AND DISCUSSION


Tensile Test Geometries

Several tensile test geometries have been used in our laboratory. In Figure 1 we see ASTM D412 die C and ASTM D412-98a mini-dumbbell and DIN 53504-S3.




Tear Test Geometries

Numerous rubber tear tests have been used for rubber evaluations. In Figure 2 various methods including crescent tear (ASTM D624 Die C), notched crescent tear (ASTM D624 Die B), trouser tear (ASTM D624), and D470 mini-trouser tear. The crescent tear (ASTM D624 Die C) and notched crescent tear (ASTM D624 Die B) are close to a tensile test with a notch. The trouser tear method is a good geometry for measuring tear; but, often tears out the side (not down the middle).



T-peel Tear Test Geometry

The T-peel (ASTM D1876-01) has a good tear geometry. It is also useful for adhesion testing for laminates in a rubber composite. Figure 1 shows an example of a T-peel test with a Mylar window to control the width of the interface (tear zone). This type of test method has worked well for the peel strength between belts of tires and adhesion of sidewall compound to carcass.




Molded Groove Trouser Test Geometry

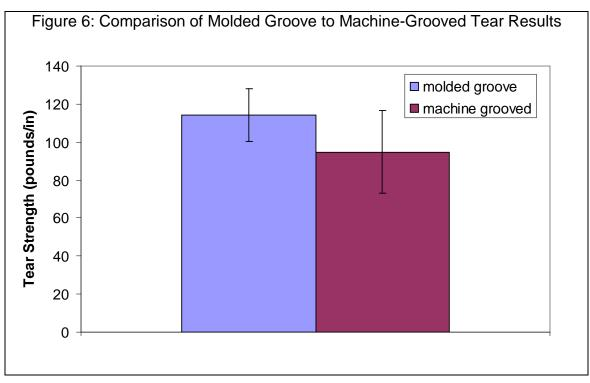
A preferred geometry for good for quantifying tear properties which has good reproducibility is the molded groove trouser tear. For compounds extracted from tires and molded rubber goods, there was a need for a good tear test method. The mini-trouser tear (ASTM D470) and the trouser tear (ASTM D624) have been used; however, often tears out the side (not down the middle). For this reason, we tried too develop the ability to make grooved trouser test specimens from samples (slices) extracted from tires and molded rubber goods.

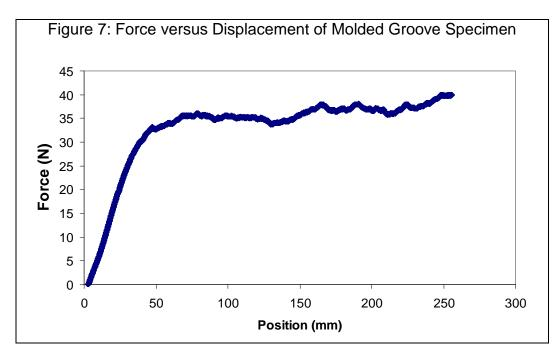


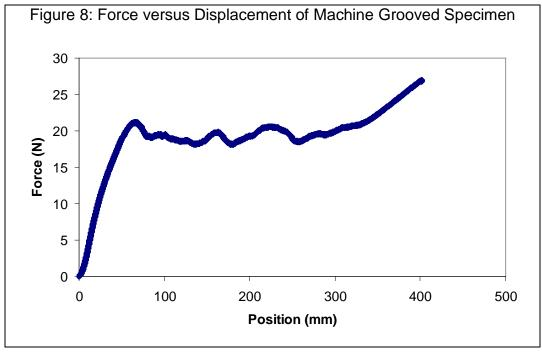
Machine Grooved Trouser Test Geometry

The ability to make grooved trouser test specimens went through a development process. We were using a CNC machine with various cutting tools. First we tired a 0.045 inch flat end mill, but the grooves were not smooth. The results had a lot of scatter and lower values were obtained. Then we tried a 0.032 inch ball end mill. Again, the groove was not smooth. Then we tried a Demel® tool (Figure 5) for making the grooves. Samples were prepared with and without water as a cutting lubricant. Good grooved tear specimens were obtained from slices extracted from tires. The test results were compared to the results from molded groove tear test specimens. The results were very similar to molded groove trouser tear (Figure 6-8).









CONCLUSIONS

 A method to prepare tear test specimens from tires and molded rubber goods have been developed and show to yield good results.